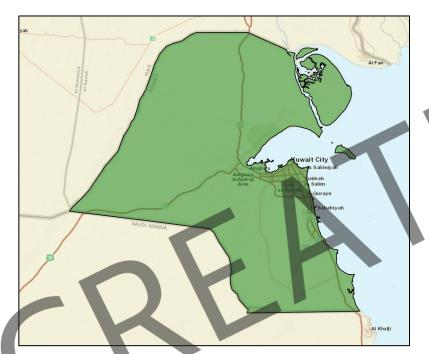


KUWAIT



MARKELFACIS	
2016 Population	4,295,581
2016 Population Density (per sq. km)	247.9
2017 Annual Population Growth Rate	1.46%
2016 Purchasing Power: Per Capita	KWD 4,065.84
2016 Purchasing Power: Index	100
2016 Population Aged 10+: Primary Education	406,387

2016 Population Aged 10+: Secondary 633,228 2016 Population Aged 10+: Below University 103,426

2016 Population Aged 10+: University Degree

2016 Households 749,704

2016 Median Age 29







398,146

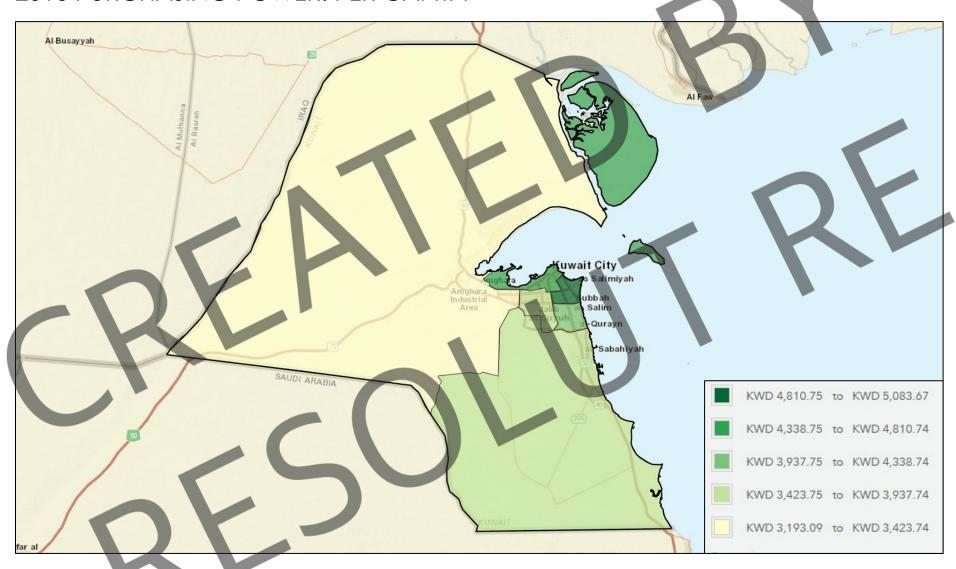
KUWAIT2016 TOTAL POPULATION





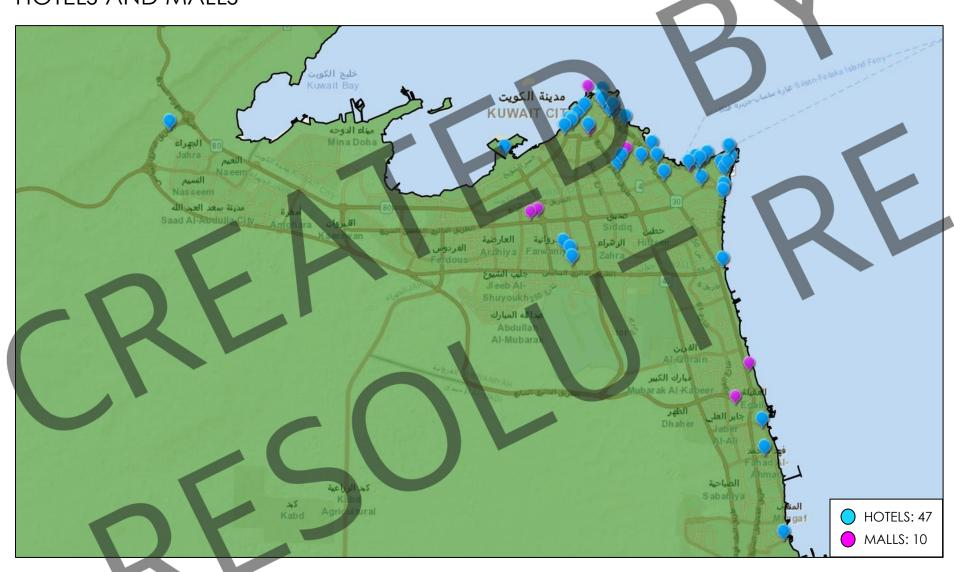
KUWAIT

2016 PURCHASING POWER: PER CAPITA





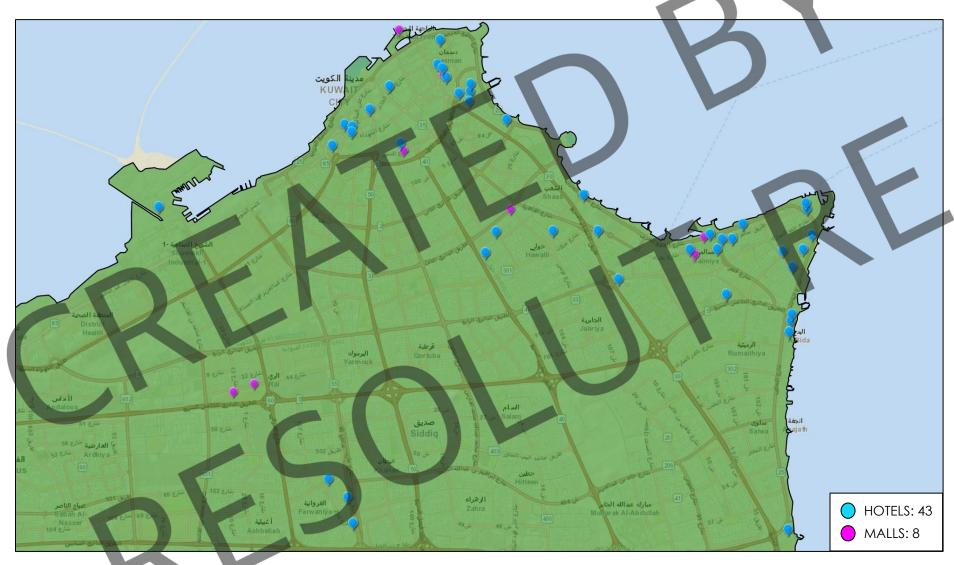
KUWAITHOTELS AND MALLS





KUWAIT

HOTELS AND MALLS - ZOOMED IN



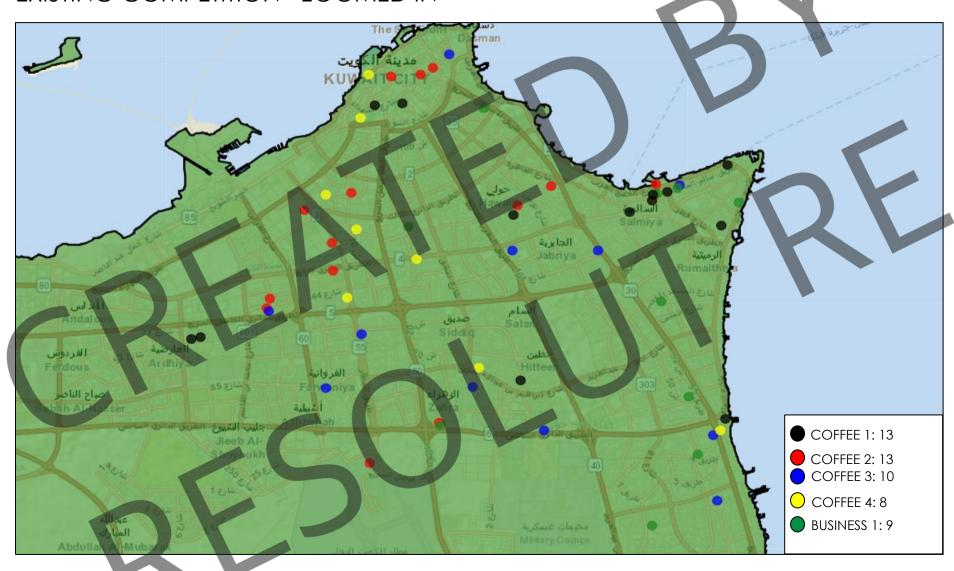


KUWAITEXISTING COMPETITION



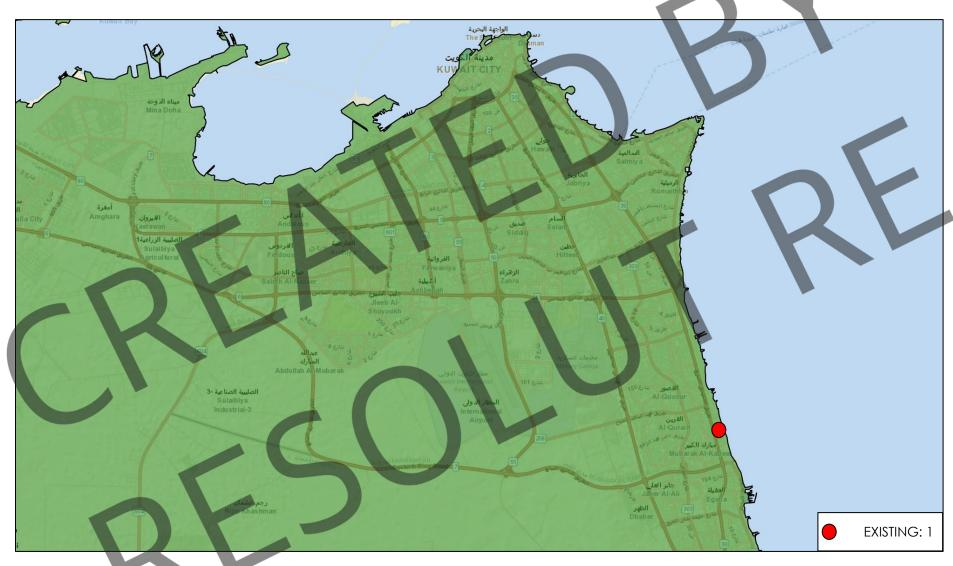


KUWAITEXISTING COMPETITION - ZOOMED IN





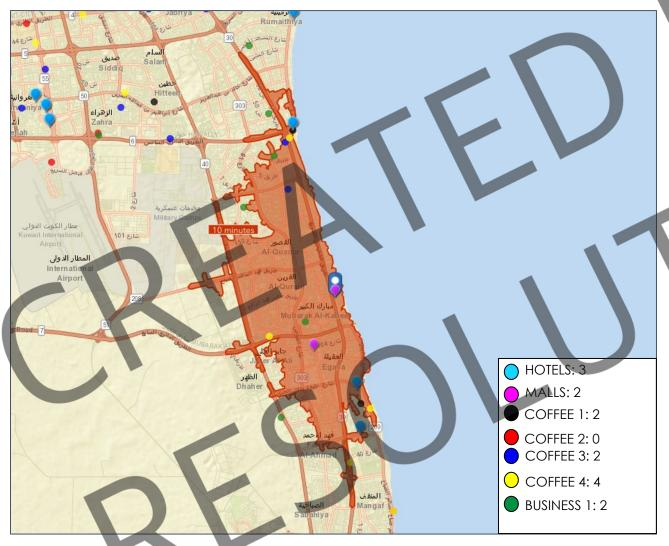
KUWAITEXISTING LOCATIONS





EXISTING LOCATION

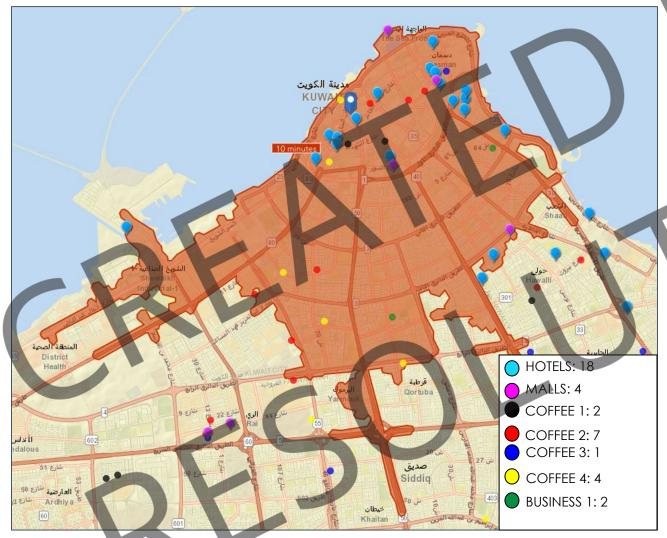
MARKET FACTS - 10 MINUTE DRIVETIME



MARKET FACTS									
2016 Population	170,220								
2016 Population Density (per sq. km)	2,867.5								
2017 Annual Population Growth Rate	N/A								
2016 Purchasing Power: Per Capita	KWD 4,140.03								
2016 Purchasing Power: Index	102								
2016 Population Aged 10+: Primary Education	18,974								
2016 Population Aged 10+: Secondary	28,397								
2016 Population Aged 10+: Below University	5,193								
2016 Population Aged 10+: University Degree	12,746								
2016 Households	26,816								
2016 Median Age	N/A								

KUWAIT CITY - POTENTIAL LOCATION

MARKET FACTS - 10 MINUTE DRIVETIME



	MARKET FACTS								
	2016 Population	271,075							
	2016 Population Density (per sq. km)	5,451.8							
	2017 Annual Population Growth Rate	N/A							
	2016 Purchasing Power: Per Capita	KWD 4,633.18							
	2016 Purchasing Power: Index	114							
	2016 Population Aged 10+: Primary Education	22,125							
	2016 Population Aged 10+: Secondary	36,408							
	2016 Population Aged 10+: Below University	7,988							
	2016 Population Aged 10+: University Degree	31,108							
	2016 Households	47,388							
	2016 Median Age	N/A							

KUWAIT SUMMARY

	Total Pop. [2016]	Total Pop. Density [2016]	2017 Average Growth Rate [%]	2017 National Average Growth Rate [%]	Purchasing Power: Per Capita [2016]	Purchasing Power: Index [2016]	Population Aged 10+:	2016 Population Aged 10+: Secondary Education	2016 Population Aged 10+: Below University	2016 Population Aged 10+: University Degree	Total Households [2018]	Median Age [2018]
EXISTING LOCATION	170,220	2,86.5	N/A	1.46%	KWD 4,140.03	102	18,974	28,397	5,193	12,746	26,816	N/A
KUWAIT CITY	271,075	6,451.8	N/A	1.46%	KWD 4,633.18	114	22,125	36,408	7,988	31,108	47,388	42

