

BRIDGES ON TRAMWAY

NWC OF TRAMWAY & CANDELARIA 12501 CANDELARIA RD NE, ALBUQUERQUE, NM 87111





100% LEASED

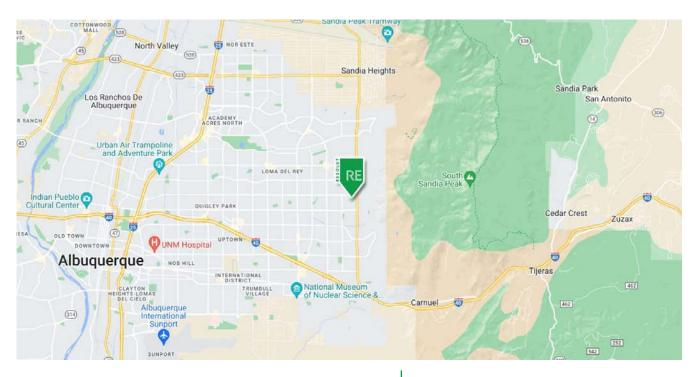
Daniel Kearney dkearney@resolutre.com 505.337.0777 Austin Tidwell, CCIM atidwell@resolutre.com 505.337.0777





PROPERTY HIGHLIGHTS

- First Suites Available in 5+ Years
- Lifestyle center home to Boxing Bear, Taco Ten, Burrow Cafe, and others
- High Visibility from Tramway
- High Income Area
- Vacancy Built Out with Modern Finishes
- Nearby Sandia Mountain Open Spaces & Trails



AREA TRAFFIC GENERATORS





SALLY BEAUTY







Daniel Kearney

dkearney@resolutre.com | 505.337.0777

Austin Tidwell, CCIM

atidwell@resolutre.com | 505.337.0777

DEMOGRAPHIC SNAPSHOT 2023



99,055 POPULATION 3-MILE RADIUS



\$108,810.00 AVG HH INCOME 3-MILE RADIUS



59,013 DAYTIME POPULATION3-MILE RADIUS



TRAFFIC COUNTS

Tramway Blvd: 28,255 VPD Candelaria Rd: 8,179 VPD (Costar 2022)



PROPERTY OVERVIEW

Bridges on Tramway was development in 2018 and brought a breath of new life to the Tramway corridor and NE Heights. This development brough much needed Food & Beverage options, Entertainment, Fitness, and most importantly, a sense of place to the Far NE Heights. Since the 11 tenants of the development opened thir doors, they have seen continued success, and the overall development has recived raving reviews from community members. The development has it's first vacancy coming available 01/01/2024, and we're ready to welcome a new successful tenant into the development.

LOCATION OVERVIEW

Tucked beneath the shadow of the Sandia Mountains along Tramway Blvd., Bridges on Tramway is centrally located in the NE Heights. This development is located roughly equadistant from Paseo as it is from I-40 and thus draws from a large geogrphic area of footbills dwellers

PROPERTY OVERVIEW

Available SF: 100% Leased

Zoning: MX-M

Submarket: NE Heights



















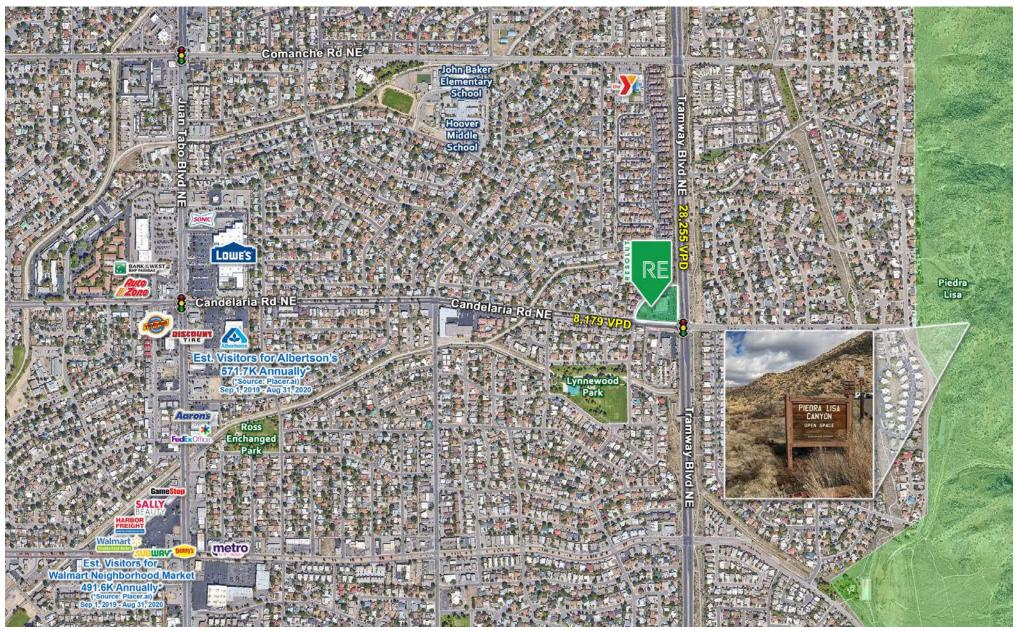
The information contained herein was obtained from sources deemed reliable; however, RESOLUT RE makes no guaranties, warranties or representations to the completeness or accuracy thereof. The presentation of this real estate information is subject to errors; omissions; change of price; prior sale or lease; or withdrawal without notice. RESOLUT RE, which provides real estate brokerage services, is a division of Reliance Retail, LLC, a Texas Limited Liability Company.



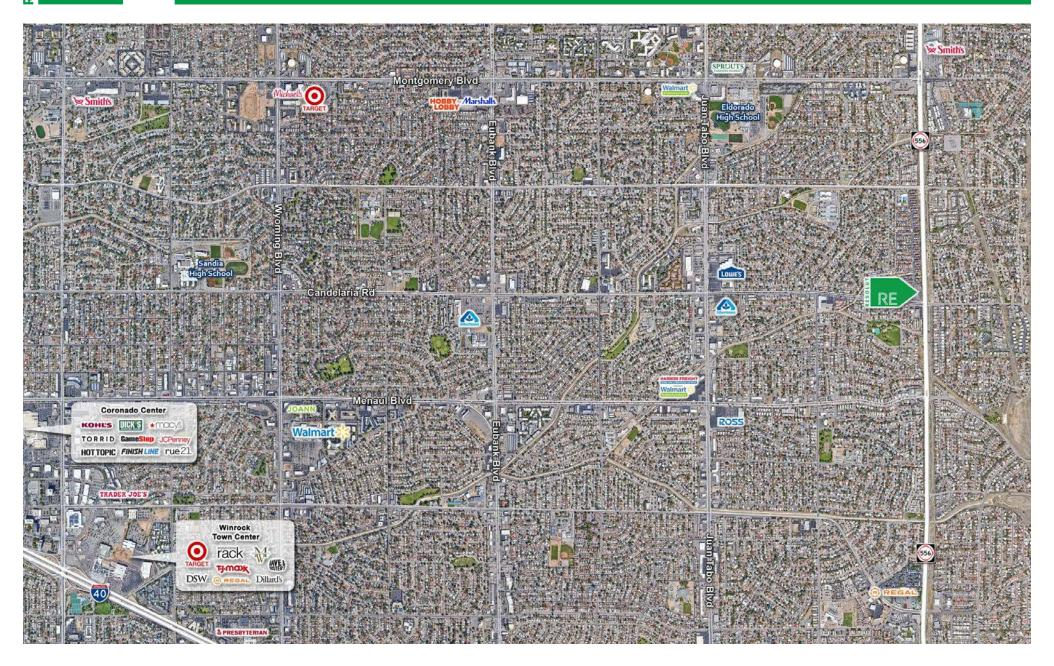
BRIDGES ON TRAMWAY | 12501 Candelaria Rd NE, Albuquerque, NM 87111

	1 mi radius		3 mi radius		5 mi radius	
Population						
Estimated Population (2023)	13,529		99,055		214,503	
Projected Population (2028)	13,604		100,343		215,009	
Census Population (2020)	13,617		98,950		215,613	
Census Population (2010)	14,125		101,097		217,284	
Projected Annual Growth (2023-2028)	75	0.1%	1,288	0.3%	506	-
Historical Annual Growth (2020-2023)	-88	-	105	-	-1,110	-0.2%
Historical Annual Growth (2010-2020)	-509	-0.4%	-2,147	-0.2%	-1,670	-
Estimated Population Density (2023)	4,309	psm	3,505	psm	2,732	psm
Trade Area Size	3.1	sq mi	28.3	sq mi	78.5	sq mi
Households						
Estimated Households (2023)	6,203		46,231		97,403	
Projected Households (2028)	6,311		47,471		98,860	
Census Households (2020)	6,156		45,524		96,547	
Census Households (2010)	6,204		45,246		95,001	
Projected Annual Growth (2023-2028)	108	0.3%	1,239	0.5%	1,457	0.3%
Historical Annual Change (2010-2023)	-	-	986	0.2%	2,402	0.2%
Average Household Income						
Estimated Average Household Income (2023)	\$120,143		\$108,810		\$105,713	
Projected Average Household Income (2028)	\$126,544		\$113,407		\$111,548	
Census Average Household Income (2010)	\$74,484		\$69,141		\$66,593	
Census Average Household Income (2000)	\$67,471		\$58,522		\$56,699	
Projected Annual Change (2023-2028)	\$6,401	1.1%	\$4,596	0.8%	\$5,835	1.1%
Historical Annual Change (2000-2023)	\$52,672	3.4%	\$50,288	3.7%	\$49,014	3.8%
Median Household Income						
Estimated Median Household Income (2023)	\$86,292		\$78,872		\$76,706	
Projected Median Household Income (2028)	\$88,814		\$80,509		\$78,533	
Census Median Household Income (2010)	\$62,419		\$56,882		\$54,980	
Census Median Household Income (2000)	\$54,288		\$49,084		\$47,162	
Projected Annual Change (2023-2028)	\$2,522	0.6%	\$1,637	0.4%	\$1,827	0.5%
Historical Annual Change (2000-2023)	\$32,004	2.6%	\$29,788	2.6%	\$29,544	2.7%
Per Capita Income						
Estimated Per Capita Income (2023)	\$55,135		\$50,873		\$48,103	
Projected Per Capita Income (2028)	\$58,752		\$53,738		\$51,389	
Census Per Capita Income (2010)	\$32,724		\$30,956		\$29,120	
Census Per Capita Income (2000)	\$27,555		\$24,727		\$23,836	
Projected Annual Change (2023-2028)	\$3,617	1.3%	\$2,865	1.1%	\$3,286	1.4%
Historical Annual Change (2000-2023)	\$27,580	4.4%	\$26,146	4.6%	\$24,267	4.4%
Estimated Average Household Net Worth (2023)	\$904,524		\$874,569		\$879,455	





BRIDGES ON TRAMWAY | 12501 Candelaria Rd NE, Albuquerque, NM 87111



The information contained herein was obtained from sources deemed reliable; however, RESOLUT RE makes no guaranties, warranties or representations to the completeness or accuracy thereof. The presentation of this real estate information is subject to errors; omissions; change of price; prior sale or lease; or withdrawal without notice. RESOLUT RE, which provides real estate brokerage services, is a division of Reliance Retail, LLC, a Texas Limited Liability Company.