

BERMUDEZ PLAZA

NEC MONTAÑO RD & 4TH ST 333 MONTAÑO RD, ALBUQUERQUE, NM 87107



100% LEASED

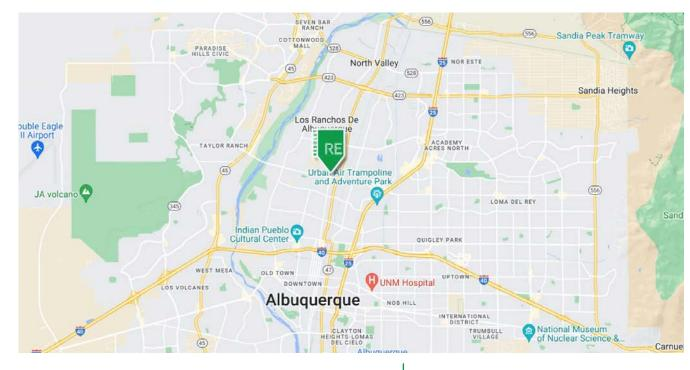
Austin Tidwell, CCIM atidwell@resolutre.com 505.337.0777

Daniel Kearney dkearney@resolutre.com 505.337.0777



PROPERTY HIGHLIGHTS

- Join Oak Street Health, Gen X Clothing, Fiesta Auto Insurance and Little Caesars
- Suite D (Driving School) available January 2025
- High traffic North Valley location at the hard corner of Montaño & 4th St
- Recent property improvements including exterior paint, façade enhancements and new monument sign
- Attractive submarket with new construction Burger King and remodeled Dunkin Donuts/Baskin Robbins at adjacent corner



AREA TRAFFIC GENERATORS













Austin Tidwell, CCIM

atidwell@resolutre.com | 505.337.0777

Daniel Kearney

dkearney@resolutre.com | 505.337.0777

DEMOGRAPHIC SNAPSHOT 2024



64,242 POPULATION3-MILE RADIUS



\$98,567.00 AVG HH INCOME 3-MILE RADIUS



87,956 DAYTIME POPULATION3-MILE RADIUS



TRAFFIC COUNTS

Montaño Rd: 26,462 VPD

4th St: 17,437 VPD

(SitesUSA 2024)



PROPERTY OVERVIEW

Bermudez Plaza is an iconic piece of real estate for the North Valley submarket. It sits at the northeast corner of this highly trafficked intersection and is easily identifiable with its new blue trim and fully renovated facade. The property features an oversized monument sign with room for all tenants and is pushed up to the street for maximum visibility while retaining parking ease for retail customers. The property is under new ownership and has welcomed new and notable leases with tenants Gen X Clothing and Fiesta Auto Insurance.

LOCATION OVERVIEW

The North Valley is a highly desirable submarket of Albuquerque and has so much to offer. Being west of the Rio Grande river and a sizable distance from either interstate, this property sits at the intersection of the North Valley's two thoroughfares. With so many residents commuting between I-25 and the westside via Montaño and between Downtown and Los Ranchos de Albuquerque via 4th St, this retail center is a daily destination and will prove to be a strong location for a retailer/restauranteur looking in this area of town.









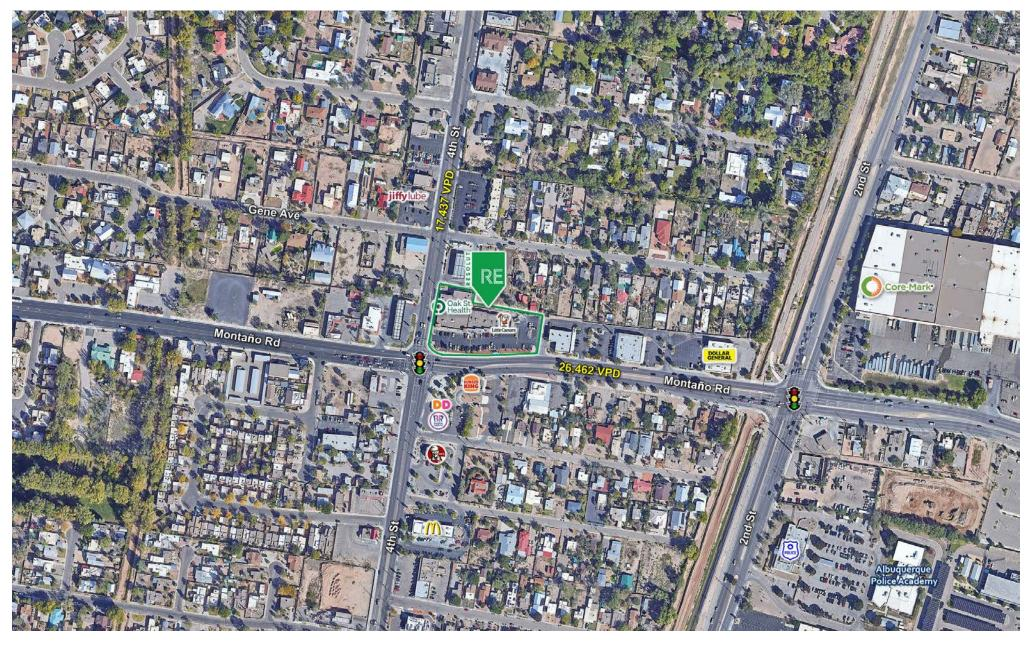






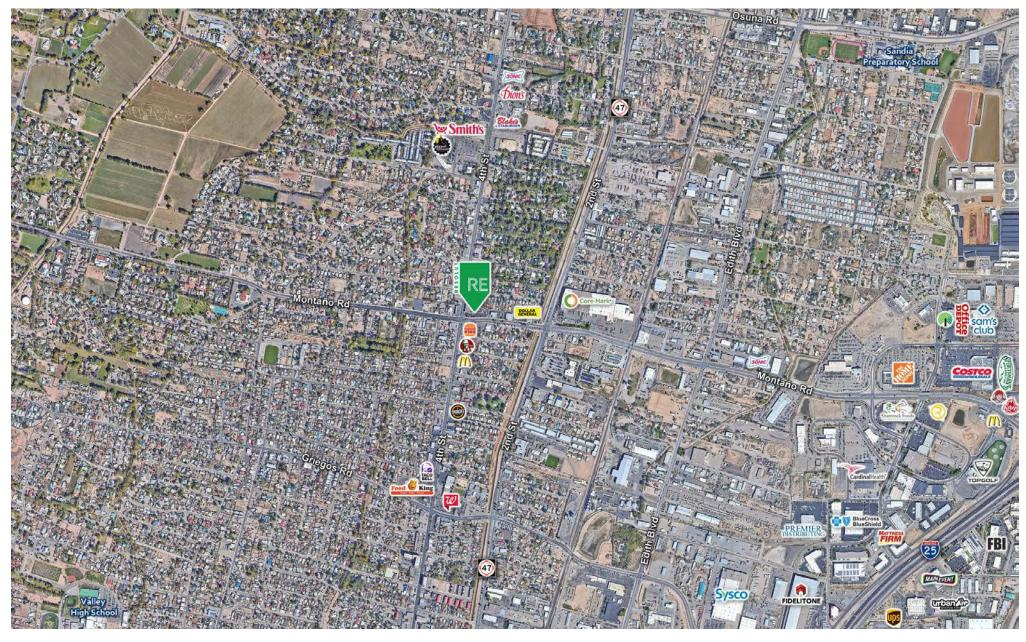
The information contained herein was obtained from sources deemed reliable; however, RESOLUT RE makes no guaranties, warranties or representations to the completeness or accuracy thereof. The presentation of this real estate information is subject to errors; omissions; change of price; prior sale or lease; or withdrawal without notice. RESOLUT RE, which provides real estate brokerage services, is a division of Reliance Retail, LLC, a Texas Limited Liability Company.





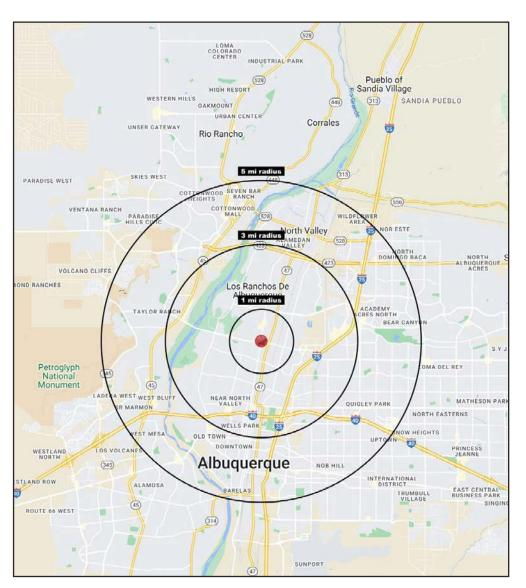
The information contained herein was obtained from sources deemed reliable; however, RESOLUT RE makes no guaranties, warranties or representations to the completeness or accuracy thereof. The presentation of this real estate information is subject to errors; omissions; change of price; prior sale or lease; or withdrawal without notice. RESOLUT RE, which provides real estate brokerage services, is a division of Reliance Retail, LLC, a Texas Limited Liability Company.





The information contained herein was obtained from sources deemed reliable; however, RESOLUT RE makes no guaranties, warranties or representations to the completeness or accuracy thereof. The presentation of this real estate information is subject to errors; omissions; change of price; prior sale or lease; or withdrawal without notice. RESOLUT RE, which provides real estate brokerage services, is a division of Reliance Retail, LLC, a Texas Limited Liability Company.





5 mi radius	3 mi radius	1 mi radius	333 Montaño Rd NW
radius	radius	radius	Albuquerque, NM 87107
			Population
238,41	64,351	8,600	2023 Estimated Population
237,12	63,675	8,513	2028 Projected Population
238,5	64,660	8,547	2020 Census Population
235,7	64,645	8,496	2010 Census Population
-0.1	-0.2%	-0.2%	Projected Annual Growth 2023 to 2028
	-	-	Historical Annual Growth 2010 to 2023
40	41.1	43.3	2023 Median Age
			Households
108,6	28,744	3,736	2023 Estimated Households
109,3	28,789	3,746	2028 Projected Households
107,5	28,489	3,663	2020 Census Households
102,4	27,618	3,502	2010 Census Households
0.1	-	-	Projected Annual Growth 2023 to 2028
0.5	0.3%	0.5%	Historical Annual Growth 2010 to 2023
			Race and Ethnicity
54.6	52.7%	51.6%	2023 Estimated White
3.6	3.8%	3.0%	2023 Estimated Black or African American
3.8	2.6%	1.2%	2023 Estimated Asian or Pacific Islander
4.7	4.9%	3.4%	2023 Estimated American Indian or Native Alaskan
33.3	36.0%	40.8%	2023 Estimated Other Races
48.9	52.7%	57.5%	2023 Estimated Hispanic
			Income
\$93,9	\$93,316	\$85,296	2023 Estimated Average Household Income
\$66,7	\$65,925	\$61,117	2023 Estimated Median Household Income
\$42,9	\$41,895	\$37,194	2023 Estimated Per Capita Income
			Education (Age 25+)
2.9	2.9%	2.1%	2023 Estimated Elementary (Grade Level 0 to 8)
5.1	6.3%	6.6%	2023 Estimated Some High School (Grade Level 9 to 11)
20.2	19.8%	20.8%	2023 Estimated High School Graduate
21.9	22.3%	24.1%	2023 Estimated Some College
8.7	9.0%	7.0%	2023 Estimated Associates Degree Only
21.2	19.3%	19.8%	2023 Estimated Bachelors Degree Only
19.9	20.4%	19.5%	2023 Estimated Graduate Degree
			Business
21,3	6,891	557	2023 Estimated Total Businesses
198,2	67,182	4,597	2023 Estimated Total Employees
9	9.7	8.2	2023 Estimated Employee Population per Business
11	9.3	15.4	2023 Estimated Residential Population per Business
_		RS1	2023. Sturmated residential reputation per Business ©2023, Sites USA, Chandler, Arizona, 480-491-1112 Demographic Source: Applied Geographic Solutions 4/2023, TIGER Geographic spurces deemed to be reliable. The information herein is provided using data from private and government sources deemed to be reliable. The information herein is provided.