ZUNI RETAIL PAD

SEC ZUNI & SAN MATEO

5555 Zuni Rd SE Parcel 6, Albuquerque, NM 87108



FOR LEASE

0

AVAILABLE LAND 0.38 Acres with Crossing Parking

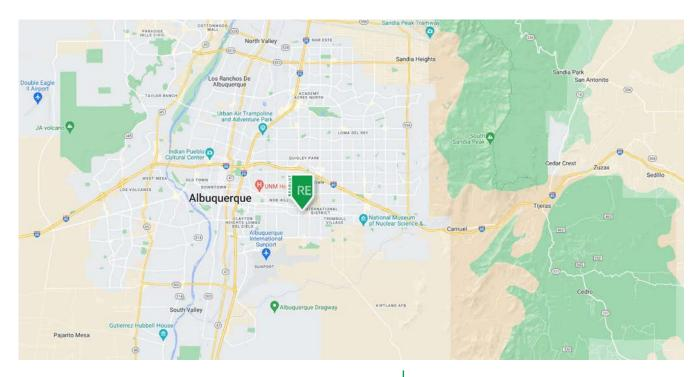
RATE \$395,000

Daniel Kearney dkearney@resolutre.com 505.337.0777 Austin Tidwell atidwell@resolutre.com 505.337.0777



PROPERTY HIGHLIGHTS

- Part of 160K SF power center
- Additional San Mateo pylon signage available
- Seller will provide Cross-Parking agreement
- Build-to-suit options available
- Adjacent restaurants report strong sales
- 15' monument sign included



AREA TRAFFIC GENERATORS



Daniel Kearney

dkearney@resolutre.com | 505.337.0777

Austin Tidwell, CCIM

atidwell@resolutre.com | 505.337.0777

DEMOGRAPHIC SNAPSHOT 2023



101,806 POPULATION 3-MILE RADIUS



\$74,329.00 AVG HH INCOME3-MILE RADIUS



104,208

DAYTIME POPULATION

3-MILE RADIUS



TRAFFIC COUNTS

San Mateo Blvd: 22,478 VPD Zuni Rd SE: 14,696 VPD (Sites USA 2023)



PROPERTY OVERVIEW

This 0.38 Acre Retail Pad is a part of a larger shopping center at Zuni & San Mateo (Zuni Plaza). The intersection boasts over 37,000 VPD. The Zuni/Lead-Coal thoroughfare has become more important with ART traffic clogging up Central Ave. This property was a former Restaurant that has been demolished. Landlord will build-to-suit for the right term and tenant. Landlord will also sell the pad site to a developer or user. The owner will also grant cross access and cross parking agreements to accommodate drive-thru or larger concepts. The adjacent franchise restaurant boasts strong sales figures.

PROPERTY OVERVIEW

Price: \$395,000

Size: 0.38 AC with Cross Parking

Access: Left In / Left Out

Signage: 15' Monument Sign

Zoning: MX-M / MX-H

Submarket: Southeast Heights







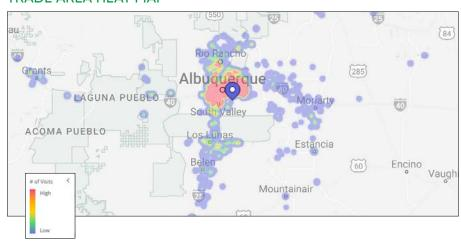




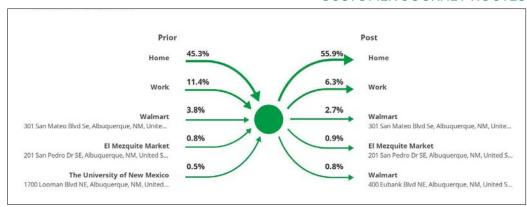
METRICS

Metrics Zuni Plaza Shopping Center 5555 Zuni Rd Sc., Albuquerque, NM 87108 Visits 652.9K Visit Frequency 3.12 Visitors 209.4K Avg. Dwell Time 38 min Jul 1st, 2022 - Jun 30th, 2023 Data provided by Placer Labs Inc. (www.placer.ai)

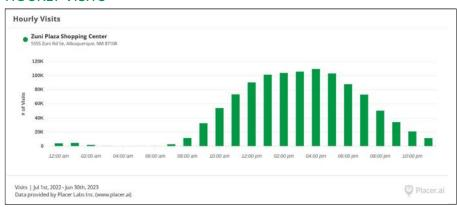
TRADE AREA HEAT MAP



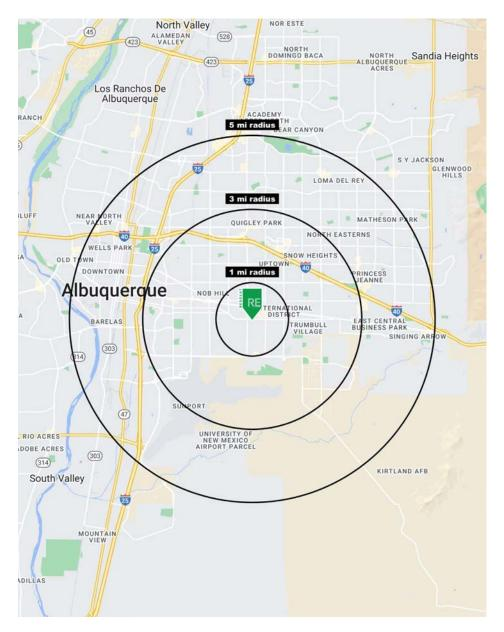
CUSTOMER JOURNEY ROUTES



HOURLY VISITS







5555 Zuni Rd SE	1 mi	3 mi	5 mi
Albuquerque, NM 87108	radius	radius	radius
Population			
2023 Estimated Population	17,799	101,806	239,14
2028 Projected Population	17,760	100,717	238,84
2020 Census Population	17,889	102,193	240,67
2010 Census Population	17,921	103,415	239,63
Projected Annual Growth 2023 to 2028	-	-0.2%	
Historical Annual Growth 2010 to 2023	-	-0.1%	
2023 Median Age	40.3	37.2	38.
Households			
2023 Estimated Households	9,141	46,704	109,51
2028 Projected Households	9,215	46,699	110,71
2020 Census Households	9,067	46,397	108,93
2010 Census Households	8,902	45,691	105,19
Projected Annual Growth 2023 to 2028	0.2%	-	0.29
Historical Annual Growth 2010 to 2023	0.2%	0.2%	0.39
Race and Ethnicity			
2023 Estimated White	52.6%	52.8%	53.99
2023 Estimated Black or African American	5.9%	5.0%	4.99
2023 Estimated Asian or Pacific Islander	2.8%	5.6%	4.59
2023 Estimated American Indian or Native Alaskan	6.9%	5.4%	5.59
2023 Estimated Other Races	31.8%	31.2%	31.29
2023 Estimated Hispanic	45.3%	44.1%	45.89
ncome			
2023 Estimated Average Household Income	\$64,347	\$74,329	\$77,13
2023 Estimated Median Household Income	\$46,911	\$55,959	\$58,41
2023 Estimated Per Capita Income	\$33,399	\$34,590	\$35,63
Education (Age 25+)			
2023 Estimated Elementary (Grade Level 0 to 8)	4.6%	4.5%	3.89
2023 Estimated Some High School (Grade Level 9 to 11)	5.0%	5.9%	6.19
2023 Estimated High School Graduate	22.2%	21.6%	22.49
2023 Estimated Some College	25.3%	20.7%	22.99
2023 Estimated Associates Degree Only	6.5%	8.0%	9.09
2023 Estimated Bachelors Degree Only	18.5%	19.6%	19.09
2023 Estimated Graduate Degree	18.0%	19.6%	16.89
Business			
2023 Estimated Total Businesses	1,536	7,851	19,23
2023 Estimated Total Employees	8,531	70,650	165,30
2023 Estimated Employee Population per Business	5.6	9.0	8.
2023 Estimated Residential Population per Business	11.6	13.0	12.

©2023, Sites USA, Chandler, Arizona, 480-491-1112 Demographic Source: Applied Geographic Solutions 4/2023, TIGER Geography - RS1

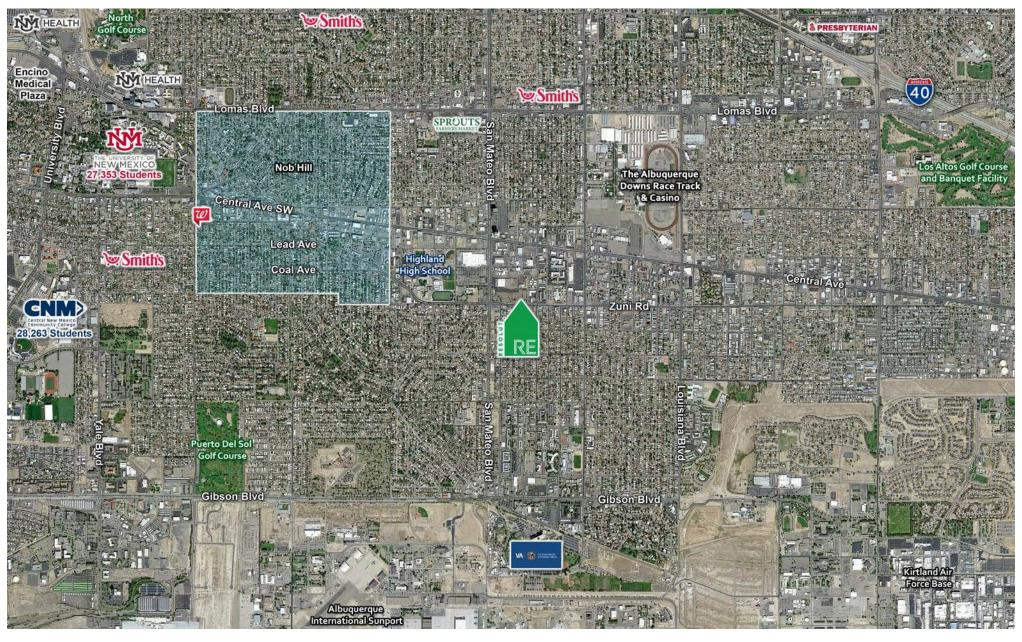
The information contained herein was obtained from sources deemed reliable; however, RESOLUT RE makes no guaranties, warranties or representations to the completeness or accuracy thereof. The presentation of this real estate information is subject to errors; omissions; change of price; prior sale or lease; or withdrawal without notice. RESOLUT RE, which provides real estate brokerage services, is a division of Reliance Retail, LLC, a Texas Limited Liability Company.





The information contained herein was obtained from sources deemed reliable; however, RESOLUT RE makes no guaranties, warranties or representations to the completeness or accuracy thereof. The presentation of this real estate information is subject to errors; omissions; change of price; prior sale or lease; or withdrawal without notice. RESOLUT RE, which provides real estate brokerage services, is a division of Reliance Retail, LLC, a Texas Limited Liability Company.





The information contained herein was obtained from sources deemed reliable; however, RESOLUT RE makes no guaranties, warranties or representations to the completeness or accuracy thereof. The presentation of this real estate information is subject to errors; omissions; change of price; prior sale or lease; or withdrawal without notice. RESOLUT RE, which provides real estate brokerage services, is a division of Reliance Retail, LLC, a Texas Limited Liability Company.